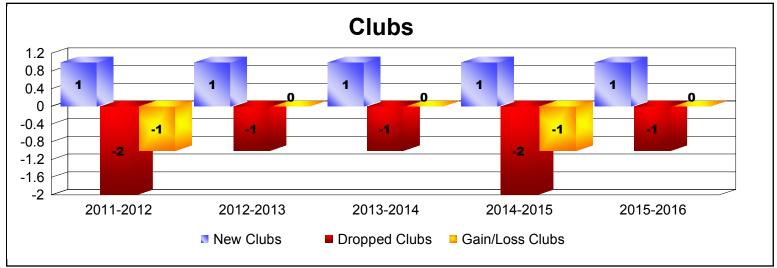
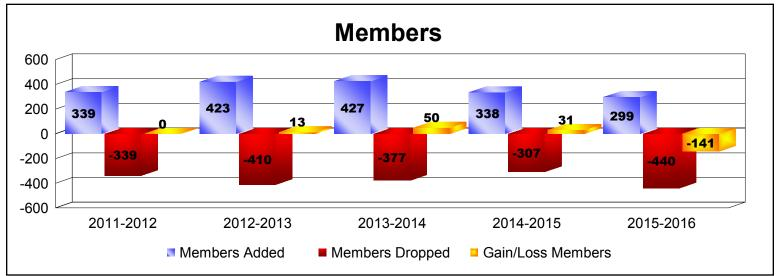
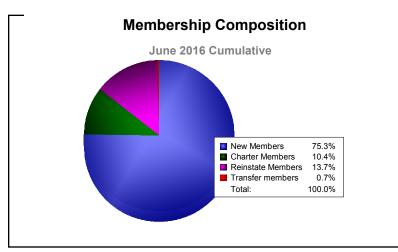
District 49 A

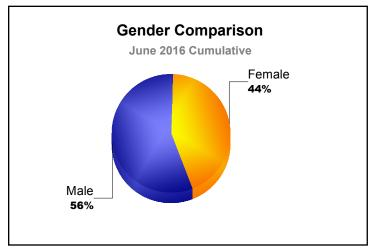
As of June 2016 Cumulative

Year	New Clubs	Dropped Clubs	Gain/ Loss Clubs	New Members	Charter Members	Reinstate Members	Transfer Members	Total Member Added	Total Members Dropped	Gain/ Loss Members
2011-2012	1	-2	-1	298	24	13	4	339	-339	0
2012-2013	1	-1	0	337	25	43	18	423	-410	13
2013-2014	1	-1	0	366	29	18	14	427	-377	50
2014-2015	1	-2	-1	281	21	32	4	338	-307	31
2015-2016	1	-1	0	225	31	41	2	299	-440	-141
Average	1	-1	0	301	26	29	8	365	-375	-9









MBR0065 Page 1 of 1 9/15/2016 10:41:50AM